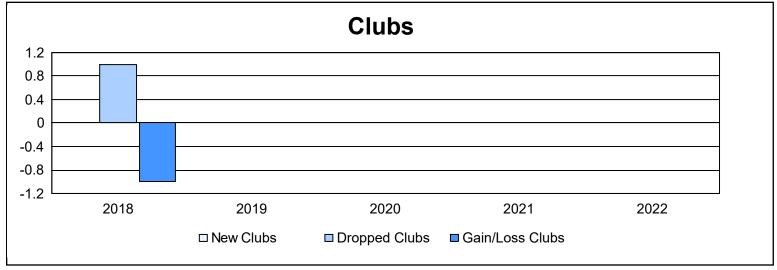
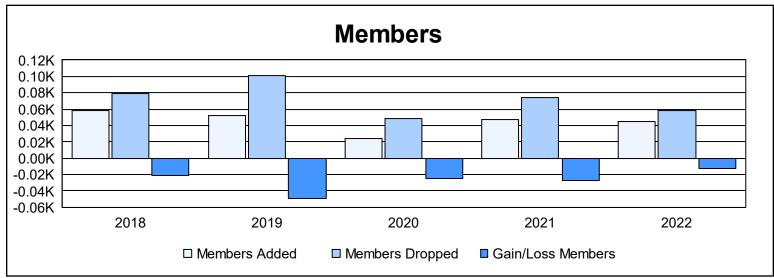
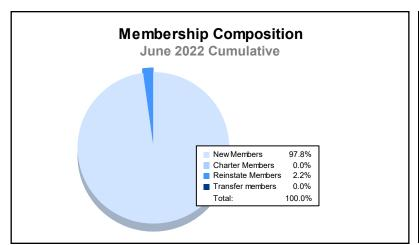
District 38 L

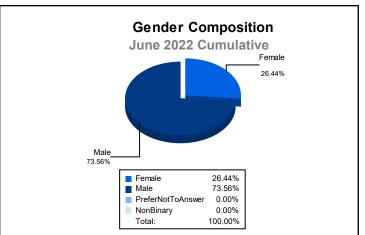
As of June 2022 Cumulative

Year	New Clubs	Dropped Clubs	Gain/ Loss Clubs	New Members	Charter Members	Reinstate Members	Transfer Members	Total Member Added	Total Members Dropped	Gain/ Loss Members
2017-2018	0	1	-1	56	0	2	0	58	79	-21
2018-2019	0	0	0	45	2	1	4	52	101	-49
2019-2020	0	0	0	22	1	1	0	24	49	-25
2020-2021	0	0	0	43	0	0	4	47	74	-27
2021-2022	0	0	0	44	0	1	0	45	58	-13
Average	0	0	0	42	1	1	2	45	72	-27









MBR0065 Page 2 of 2 6/8/2023 7:56:19AM